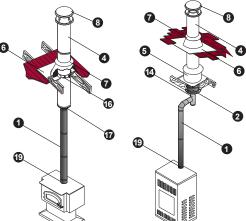
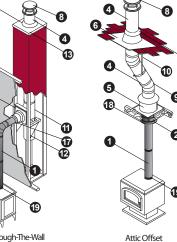
## **Typical Installations** For 5"- 24" DuraTech



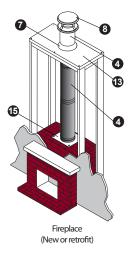
Cathedral Ceiling

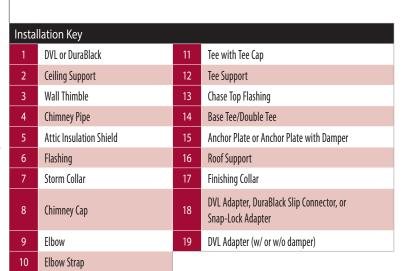


Oil Furnace

Through-The-Wall

3





Refer to our Typical Installation drawings to select the appropriate component parts for your installation.

• DVL/DuraBlack Chimney Adapter must be used when connecting DVL pipe to a Ceiling Support Box or Finishing Collar. When connecting DuraBlack pipe, a DVL/DuraBlack Chimney Adapter, DuraBlack Slip Connector, or Snap-Lock Adapter must be used.

• Wall Thimble must be installed with an appropriate length of chimney pipe for all horizontal through-the-wall installations. To accommodate thicker walls, the telescoping pieces of the Wall Thimble can be separated, and a field-fabricated extension may be installed.

• Attic Insulation Shield must be used in all installations that pass through an attic, regardless of whether the attic is insulated or not.

• Firestop Radiation Shield must be used when a chimney passes through a floor or ceiling without a support box.

